
Sewing Church Linens: A Comprehensive Guide to Crafting Sacred Vestments

: The Sacred Art of Sewing Church Linens



Sewing church linens is an ancient and revered craft that has been passed down through generations of devout artisans. These linens, adorned with

intricate embroidery and symbolism, serve as sacred vestments that adorn the altar, pulpit, and other liturgical furnishings within the church.



Sewing Church Linens (Revised): Convent Hemming and Simple Embroidery by Elizabeth Morgan

★ ★ ★ ★ ★ 4.5 out of 5 Language : English File size : 4884 KB Text-to-Speech : Enabled Enhanced typesetting: Enabled Word Wise : Enabled Print length : 72 pages Screen Reader : Supported Paperback : 77 pages

Item Weight


Dimensions : 8.5 x 0.19 x 8.5 inches

: 7.5 ounces



In this comprehensive guide, we will delve into the rich history, materials, and techniques involved in sewing church linens. Whether you are a seasoned seamstress or a novice enthusiast, this guide will provide you with the knowledge and inspiration you need to create beautiful and meaningful pieces that will enhance the spiritual atmosphere of your place of worship.

Chapter 1: The History of Church Linens



The history of church linens spans centuries, with each era leaving its unique mark on the designs and materials used.

The tradition of sewing church linens dates back to the early centuries of Christianity. In the 4th century AD, Emperor Constantine legalized Christianity, and the construction of churches flourished. It was during this period that the need for liturgical linens to adorn the newly built churches became evident.

Over the centuries, the designs and materials used in sewing church linens have evolved to reflect the cultural and artistic influences of different

regions and eras. The Byzantine Empire, with its rich tradition of mosaics and iconography, had a profound impact on the development of elaborate embroidered church linens. In the Middle Ages, Gothic architecture inspired intricate lacework and needlepoint, which adorned churches throughout Europe.

Today, church linens continue to be an essential part of the liturgical traditions of many Christian denominations. From the simple and understated linens of the early church to the opulent and ornate vestments of the Renaissance, church linens have stood the test of time as a testament to the enduring power of faith.

Chapter 2: Materials for Sewing Church Linens




The materials used for sewing church linens are carefully selected to ensure durability, aesthetic appeal, and liturgical appropriateness. The most common fabrics used are:

- Linen: A natural fiber known for its strength, absorbency, and crisp texture. Linen is a traditional choice for altar cloths, purificators, and other liturgical linens.
- **Silk:** A luxurious and elegant fabric, silk is often used for vestments and other ceremonial linens. It is known for its drape, sheen, and vibrant colors.
- Cotton: A versatile and affordable fabric, cotton is a popular choice for everyday church linens, such as choir robes and altar covers.

In addition to these fabrics, a variety of threads are used in the embroidery and embellishment of church linens. Gold and silver threads, for example, are often used to create intricate designs and symbols. Other threads, such as silk and rayon, are used to add color and detail to the embroidery.

Chapter 3: Techniques for Sewing Church Linens



Embroidery and appliqué are essential techniques for creating the beautiful and meaningful designs that adorn church linens.

Sewing church linens involves a variety of techniques, including:

• **Embroidery:** A technique that involves stitching designs and motifs onto fabric using a needle and thread. Embroidery is a versatile

technique that can be used to create simple or elaborate designs.

- Appliqué: A technique that involves sewing pieces of fabric onto a base fabric to create a design. Appliqué is often used to create complex and colorful designs on church linens.
- **Smocking:** A technique that involves gathering and stitching fabric to create a textured and decorative effect. Smocking is often used to embellish altar cloths, baptismal gowns, and other liturgical linens.

In addition to these techniques, other methods, such as lacemaking, beading, and metalwork, may be used to enhance the beauty and significance of church linens.

Chapter 4: Patterns and Designs for Church Linens




The patterns and designs used in sewing church linens are often influenced by liturgical traditions and symbolism. These designs may include:

- Crosses: A symbol of the Christian faith, the cross is a common motif
 in church linens. It may be embroidered, appliquéd, or woven into the
 fabric itself.
- Alpha and Omega: The first and last letters of the Greek alphabet,
 Alpha and Omega are used to symbolize the beginning and end of all things. They are often found embroidered on altar cloths and other liturgical linens.
- Chi Rho: A monogram of the first two letters of the Greek word for Christ, Chi Rho is a symbol of the early Christian church. It is often found on vestments and other ceremonial linens.

In addition to these traditional motifs, many contemporary designers are creating new and innovative patterns and designs for church linens. These designs often incorporate elements of modern art, graphic design, and other artistic styles.

: The Enduring Legacy of Church Linens



Church linens are a testament to the enduring power of faith and the beauty of human craftsmanship.

Sewing church linens is more than just a craft; it is a sacred art form that has been passed down through generations of devout artisans. These linens are not merely decorative objects; they are an integral part of the liturgical life of the church, serving as a tangible expression of faith and reverence.

By understanding the history, materials, and techniques involved in sewing church linens, you can create beautiful and meaningful pieces that will

enhance the spiritual atmosphere of your place of worship. Whether you are a seasoned seamstress or a novice enthusiast, the art of sewing church linens is a rewarding and fulfilling endeavor that will enrich your spiritual journey and leave a lasting legacy for future generations.



Sewing Church Linens (Revised): Convent Hemming and Simple Embroidery by Elizabeth Morgan


Language : English File size : 4884 KB Text-to-Speech : Enabled Enhanced typesetting: Enabled Word Wise : Enabled Print length : 72 pages Screen Reader : Supported Paperback : 77 pages

Item Weight

Dimensions : $8.5 \times 0.19 \times 8.5$ inches


: 7.5 ounces





Discover the Culinary Treasures of Texas: The Lone Star Heritage Cookbook with Over 200 Delectable Recipes

Exploring the Flavors of the Lone Star State Embark on a culinary journey through the vast and diverse landscapes of Texas with The Lone Star Heritage Cookbook, an...



How To Be Okay When Things Are Not Okay: A Comprehensive Guide

Life is full of ups and downs. There will be times when everything seems to be going your way, and there will be times when it feels like the whole...